

30 March 2020

China Market Strategy

Guesstimating Unemployment in China

Can China escape the global recession unscathed? It appears increasingly unlikely. In our previous report titled "Is China a Safe Haven?" (20200310), we discussed how the global integration of supply chain in the past two decades would mean that China could not recover all by herself. Now, the global outlook continues to darken. Yet, the Chinese rhetoric is incredulously optimistic.

In the last few weeks, Chinese economic data for February, such as the growth of industry value added, retail sales, and housing starts, have plunged to their lowest in history. And China Beige Book continues to see deteriorating data in March.

The Caixin magazine, one of the preeminent Chinese financial media, reported anecdotal stories about dramatic cuts in export orders from the US and Europe. Restaurants, travel and housekeeping industries are among the worst hit. Although many big cities reported above 80% work force had been back to work, companies were not hiring. Overall job openings have declined by a third, with large companies retrenching 15% and SMEs cutting back up to 40%. These anecdotal data are inconsistent with the official tone.

What is the real unemployment picture? Employment is important, as it affects income, confidence, spending and investment. But China's official employment data remain remarkably steady throughout economic cycles. Even in the depth of the 2008 financial crisis, it rose only by 30bps from 4% to 4.3%. The latest urban unemployment survey, however, is showing surprisingly a 100bp surge in the urban jobless rate, from 5.2% to 6.2% - the highest and the fastest rise in data history.

Our data analysis tracking the high-frequency economic activities suggests work resumption in big cities continues. Cross-referencing these data, an employment picture vaguely approximating the underlying reality emerges. Our data show that more than 80% of workers have traveled back from their hometowns to the cities where they work (Figure 7; the Caixin cover story reported 90%). Meanwhile, upstream industries, such as mining and energy, are recovering the best (Figure 9-11, consistent with Caixin). Yet, the average subway rides in major cities are less than 50% of last year's (Figure 5).

That is, perhaps 50% of workers have not gone back to work although they have returned to their work bases. Even if we allow a certain portion of the subway rides, say 20%, are for the non-working population, we can still infer that about 1/3 of the workers are not back to work. It is not yet certain if these workers have lost their jobs, but their job uncertainties must have loomed. We can further infer that the situation in the lower-tier cities beyond these big cities must be even worse.

(continues on next page)

Hao Hong, CFA

hao.hong@bocomgroup.com (852) 3766 1802

Head of Research



However, there is contradicting evidence to our conjectures. Weekly residential property sales growth has now recovered to close to the level last year (**Figure 13**). This is baffling. If our inference is logical, and the Caixin story has confirmed it, why are property sales rising? After all, buyers must be certain about their future job prospects before committing to such major long-term investment.

We could only point to the fact that China's residential property sales had remained resilient during the previous crises – a result of policy stimulus in response to crises. Is this time different? Will China abandon its mantra to forbid property speculation and turn to property again for stimulus? Meanwhile, retail sales growth, even online retail sales growth, has plunged. We seem to have more supporting evidences than the opposite.

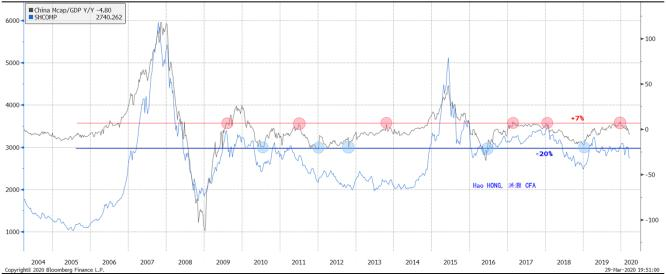
If unemployment is likely to worsen, is China still a risk haven? We note that the correlation between China's stock market and the US' has risen since 2001 after China joined the WTO, and has climbed even further in recent years. When we compare the change in China's market capitalization to GDP ratio with the Shanghai Composite, we discover a stunning regularity: when the change in GDP cap ratio rises to above 7%, as it did in early 2020, the Shanghai Composite tends to hit resistance in the ensuing months and decline; when the ratio falls to below -20%, the Shanghai Composite tends to bottom out (Figure 1).

We note that the 7% is consistent with the growth target implied in China's Five-year Plan (we have discussed how the Chinese market implicitly reflects this growth target, and how a rising trend line with a compound return of 7% remarkably connects all the important lowest points in the history of the Shanghai Composite; "Market Bottom: When and Where" 20160606). Meanwhile, the -20% is consistent with the depth of correction each time the Shanghai Composite bottomed in history (please see detailed discussions in our report "Outlook 2019: Turning a Corner", 20181119), barring the periods of bubble burst in 2008 and 2015. As the ratio has hit 7% and started to fall in early 2020, the resistance in the Shanghai Composite is likely to continue.



Focus Charts

Figure 1: Market Cap/GDP, a consistent market timing metric, suggests continuing resistance

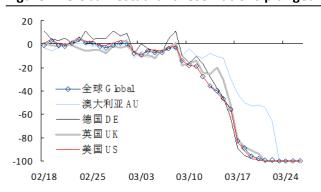


Source: Bloomberg, BOCOM Int'l

(Cont. on next page)

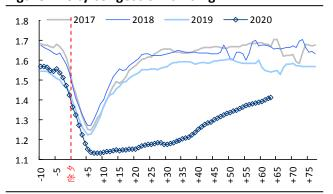


Figure 2: Global restaurant reservations plunged



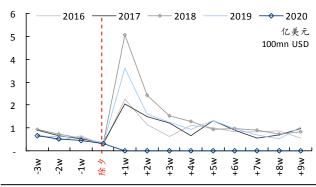
Source: OpenTable, BOCOM Int'l *Data as of March 26, 2020

Figure 4: City congestion is rising



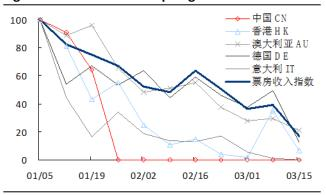
Source: Wind, BOCOM Int'l (Based on the average congestion index of 100 cities)
*Data as of March 26, 2020

Figure 6: China box office 0.1% that of last year



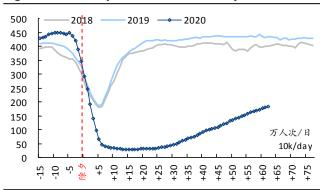
Source: Wind, Endata, BOCOM Int'l *Data as of March 26, 2020

Figure 3: Global box office plunged



Source: Wind, Endata, BOCOM Int'l (Base value as the first week of 2020 = 100) *Data as of March 15, 2020

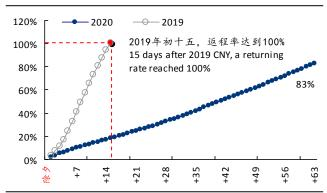
Figure 5: Subway rides <50% of last year's



Source: Wind, BOCOM Int'l (Based on the average daily subway passenger traffic of nine cities) *Data as of March 26, 2020)

交銀國際 BOCOM International

Figure 7: Rate of people return at 83%



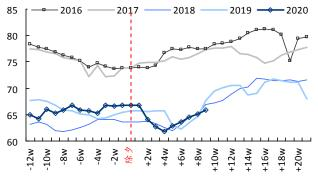
Source: Ministry of Transport, BOCOM Int'l *Data as of March 27, 2020

Figure 9: Coal consumption for power generation >90% that over the same period last year



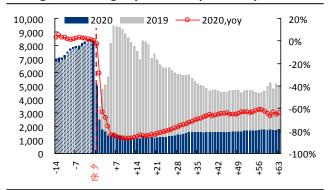
Source: Wind, BOCOM Int'l *Data as of March 27, 2020

Figure 11: Blast furnace operating rate continues to rise and is close to the same level of recent two years



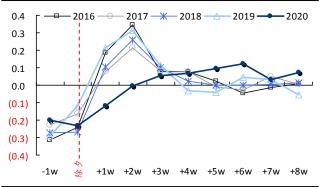
Source: Wind, BOCOM Int'l *Data as of March 27, 2020

Figure 8: Daily passenger grows at 0.5% DoD on average, down slightly from the previous period



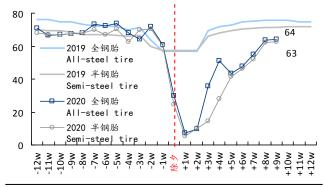
Source: Ministry of Transport, BOCOM Int'l *Data as of March 27, 2020

Figure 10: Coal consumption for power generation continues to increase WoW



Source: Wind, BOCOM Int'l *Data as of March 27, 2020

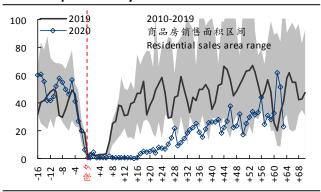
Figure 12: Car tire operating rate >85% that over the same period last year



Source: Wind, BOCOM Int'l *Data as of March 26, 2020

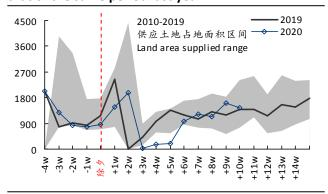
交銀國際 BOCOM International

Figure 13: Property sales pick up, reaching 92% of the same period last year



Source: Wind, BOCOM Int'l *Data as of March 27, 2020

Figure 14: Land supply has recovered and exceeded that of the same period last year



Source: Wind, BOCOM Int'l *Data as of March 22, 2020





Recent Reports			
20141006	Hong Kong Chasm	20160822	Consolidation
20141013	The Dollar in Question	20160912	The Most Crowded Trade
20141020	A Great Shift in Monetary Policy	20161114	A Price Revolution – On Global Asset Allocation
20141027	Connect Hiccup	20161206	Outlook 2017: High-Wire Act
20141111	Remaining Questions for SH-HK Connect	20170124	The year of the Rooster: A Trend Breaker
20141117	SH-HK Connect: Breaking New Ground	20170307	The Reflation Trade Is Over; Get Set for Defensive Rotation.
20141119	SH-HK Connect: D.O.A.?	20170324	A Definitive Guide to China's Economic Cycle.
20141124	A Rate Cut! And A New Trading Paradigm	20170413	Price Inefficiency
20141205	Shanghai Rising: Raising Our Market View	20170524	Re-pricing Risks under New Regulations
20141217	Outlook 2015: Repricing Risks	20170609	2H17 Outlook: An Idiot's Guide to China's Nifty-Fifty Run
20141224	China: 5 Surprises in 2015	20170621	China's MSCI Inclusion: Thoughts after a Milestone
20150119	Margin Destruction. But is 4200 Possible?	20170714	Market Trilemma
20150129	Margin of Danger	20170828	A Definitive Guide to China's Economic Cycle Part II – New
20150205	RRR Cut, RMB and the Imbalance of Payment	20170829	Cycle Sentiment
20150209	Option D-Day and the Story of Red Temple	20171114	Decoding disinflation: principal contradiction, social
20150302	Interest Rate Cut and the New Extremes	20171204	Outlook 2018: View from the Peak
20150320	Price-to-Whatever Ratio: A Bubble Scenario	20180131	The Year of the Dog: Lessons from 2017
20150330	One-Belt-One-Road and A New World Order	20180207	Markets in Crisis
20150413	Hang Seng = 32,000; Don't fight China's Big Mama	20180323	An Unconventional War
20150416	A50/500 Index Futures: Pricking the ChiNext Bubble	20180326	1987
20150420	CSRC, PBOC and the Greed of Man	20180409	War on War
20150506	Taming the People's Daily Bull	20180423	Great Powers Collide
20150511	Rate Cut As Expected	20180521	2H18 Outlook: Rough Sailing
20150528	"5-30" Once More	20180614	A Definitive Guide to Speculating in China
20150616	The Great China Bubble: Lessons from 800 Years of History	20180703	Where is the Bottom?
20150624	Remembering "2013-6-25	20180723	Rebound vs Bottom
20150629	The PBOC cuts. Now what?	20180813	A Lifeline for the Market
20150702	The CSRC steps in. Now what?	20180903	The Colliding Cycles of the US and China
20150706	Shock and Awe	20181029	Market Rescue: Will It Work?
20151026	The PBoC cuts. It's time for a resolution	20181119	Outlook 2019: Turning a Corner
20151109	Re-opening IPO: Devils in Details	20190201	Turning a Corner: Teachings from "the Dog"
20151116	A winter of violence	20190301	A Margin Bull. What Next?
20151130	Three Market Extremes	20190311	Who's Buying? Who's Next?
20151209	Outlook 2016: The Chinese Curse	20190322	Market Inflection Point is Confirmed
20151217	The Fed Hikes: Moment of Truth	20190415	Cyclical Inflection Point is Confirmed
20160105	China's Circuit Breaker: The First Cut is the Deepest	20190514	War and Peace
20160108	Circuit Breaker Suspended. Now What?	20190530	Outlook 2H19: What Price for the Trade War
20160115	An Oversold Reprieve	20190628	The Art of Voting
20160121	Weak Hands	20190920	A Definitive Guide to Forecasting China Market
20160125	Stabilizing an Unstable Market	20191111	Outlook 2020: Going the Distance
20160203	One Last Ditch to Salvage the Property Bubble	20191230	The Next Decade: the Ebbing Waves
20160217	Historic Lending! But Three Important Limits	20200207	Impact of nCoV outbreak on market and economy
20160301	No Growth, No Gain	20200210	Epidemic at turning point; economic cost of quarantine
20160307	Two-Sessions in a Cyclical Spring	20200224	Spell of liquidity easing
20160321	Unprecedented Divergences	20200228	The Curse of Plague
20160418	Sweet and Sour Hog Cycle	20200302	Unconventional Risk Hedging Strategies at Cycle's End
20160503	Ant Financial: A Unicorn's Defining Moment	20200309	Stock Market Populism
20160606	The Market Bottom: When and Where	20200310	Is China a "Safe Haven"?
20160613	The Great China Bubble: Anniversary Lessons and Outlook	20200316	Fighting COVID-19, Chinese Style
20160627	Post Brexit: How to Trade China.	20200323	Hopes and Hypes
20160817	Shenzhen-Hong Kong Connect: A New Era for China's	20200324	The Fed Goes All In



BOCOM International

10/F, Man Yee Building, 68 Des Voeux Road Central, Central, Hong Kong Main: (852) 3766 1899 Fax: (852) 2107 4662

Rating System

Analyst Stock Rating:

Buy: The stock's total return is expected to **exceed** that of the corresponding industry over the next 12 months.

Neutral: The stock's total return is expected to be **in line with** that of the corresponding industry over the next 12 months.

Sell: The stock's total return is expected to be **below** that of the corresponding industry over the next 12 months.

Not-Rated: The analyst **does not have conviction** regarding the outlook of the stock's total return relative to that of the corresponding industry over the next 12 months.

Analyst Industry Views:

Outperform: The analyst expects the industry coverage universe to be attractive relative to the relevant broad market benchmark over the next 12 months.

Market perform: The analyst expects the industry coverage universe to be in line with the relevant broad market benchmark over the next 12 months.

Underperform: The analyst expects the industry coverage universe to be **unattractive** relative to the relevant broad market benchmark over the next 12 months.

Broad market benchmark for Hong Kong is the Hang Seng Composite Index, for China A-shares is the MSCI China A Index, for US-listed Chinese companies is S&P US Listed China 50 (USD) Index.



Analyst certification

The authors of this report, hereby declare that: (i) all of the views expressed in this report accurately reflect their personal views about any and all of the subject securities or issuers; and (ii) no part of any of their compensation was, is, or will be directly or indirectly related to the specific recommendations or views expressed in this report; (iii) no insider information/ non-public price-sensitive information in relation to the subject securities or issuers which may influence the recommendations were being received by the authors.

The authors of this report further confirm that (i) neither they nor their respective associates (as defined in the Code of Conduct issued by the Hong Kong Securities and Futures Commission) have dealt in or traded in the stock(s) covered in this research report within 30 calendar days prior to the date of issue of the report; (ii)) neither they nor their respective associates serve as an officer of any of the Hong Kong listed companies covered in this report; and (iii) neither they nor their respective associates have any financial interests in the stock(s) covered in this report except for one coverage analyst who is holding shares of Shimao Property Holdings Limited.

Disclosure of relevant business relationships

BOCOM International Securities Limited, and/or its associated companies, has investment banking relationship with Bank of Communications, Guolian Securities Co. Ltd., Luzhou Xinglu Water (Group) Co., Ltd., BOCOM International Holdings Company Limited, Sichuan Energy Investment Development Co., Ltd, Light Year Holdings Limited, Analogue Holdings Limited, Zhejiang New Century Hotel Management Co., Ltd, China Kepei Education Group Limited, Yincheng International Holding Co., Ltd, Tai Hing Group Holdings Limited, Shanuan Hongyuan Group Co., Ltd, Dexin China Holdings Company Limited, S.A.I. Leisure Group Company Limited, Haitong UniTrust International Leasing Co., Limited, CSSC (Hong Kong) Shipping Company Limited, JH Educational Technology Inc, Shanghai Kindly Medical Instruments Co, Ltd, Edvantage Group Holdings Limited, China Bright Culture Group, Xinyuan Property Management Service (Cayman) Ltd, Sinic Holdings (Group) Company Limited, Jinchuan Group International Resources Co. Ltd, China Tianbao Group Development Company Limited, JiaXing Gas Group Co., Ltd, Huali University Group Limited, Alibaba Group Holding Limited, Alphamab Oncology, Poly Property Development Co Ltd, Kwung's Holdings Limited, Honliv Healthcare Management Group Company Limited, Shanghai Gench Education Group Limited, Zhongguancun Science-tech Leasing Co., Ltd, Joy Spreader Interactive Technology, Ltd, Fu Shek Financial Holdings Limited, Sonjour Holdings Limited, Xingye Wulian Service Group Co Ltd, Jiu Zun Digital Interactive Entertainment Group Holdings Limited, Cirtek Holdings Limited, and Kidztech Holdings Limited within the preceding 12 months.

BOCOM International Global Investment Limited currently holds more than 1% of the equity securities of Orient Securities Company Limited.

BOCOM International Global Investment Limited currently holds more than 1% of the equity securities of Everbright Securities Company Limited.

BOCOM International Global Investment Limited currently holds more than 1% of the equity securities of Guolian Securities Co., Ltd.

BOCOM International Global Investment Limited currently holds more than 1% of the equity securities of Guotai Junan Securities Co., Ltd.

Disclaimer

By accepting this report (which includes any attachment hereto), the recipient hereof represents and warrants that he is entitled to receive such report in accordance with the restrictions set forth below and agrees to be bound by the limitations contained herein. Any failure to comply with these limitations may constitute a violation of law.

This report is strictly confidential and is for private circulation only to clients of BOCOM International Securities Ltd. This report is being supplied to you strictly on the basis that it will remain confidential. No part of this report may be (i) copied, photocopied, duplicated, stored or reproduced in any form by any means or (ii) redistributed or passed on, directly or indirectly, to any other person in whole or in part, for any purpose without the prior written consent of BOCOM International Securities Ltd.

BOCOM International Securities Ltd, its affiliates and related companies, their directors, associates, connected parties and/or employees may own or have positions in securities of the company(ies) covered in this report or any securities related thereto and may from time to time add to or dispose of, or may be interested in, any such securities. Further, BOCOM International Securities Ltd, its affiliates and its related companies may do and seek to do business with the company(ies) covered in this report and may from time to time act as market maker or have assumed an underwriting commitment in securities of such company(ies), may sell them to or buy them from customers on a principal basis and may also perform or seek to perform investment banking, advisory, underwriting, financing or other services for or relating to such company(ies) as well as solicit such investment, advisory, financing or other services from any entity mentioned in this report. In reviewing this report, an investor should be aware that any or all of the foregoing, among other things, may give rise to real or potential conflicts of interest.

The information contained in this report is prepared from data and sources believed to be correct and reliable at the time of issue of this report. This report does not purport to contain all the information that a prospective investor may require and may be subject to late delivery, interruption and interception. BOCOM International Securities Ltd does not make any guarantee, representation or warranty, express or implied, as to the adequacy, accuracy, completeness, reliability or fairness of any such information and opinion contained in this report and accordingly, neither BOCOM International Securities Ltd nor any of its affiliates nor its related persons shall be liable in any manner whatsoever for any consequences (including but not limited to any direct, indirect or consequential losses, loss of profits and damages) of any reliance thereon or usage thereof.

This report is general in nature and has been prepared for information purposes only. It is intended for circulation amongst BOCOM International Securities Ltd's clients generally and does not have regard to the specific investment objectives, financial situation and the particular needs of any specific person who may receive this report. The information and opinions in this report are not and should not be construed or considered as an offer, recommendation or solicitation to buy or sell the subject securities, related investments or other financial instruments thereof.

The views, recommendations, advice and opinions in this report may not necessarily reflect those of BOCOM International Securities Ltd or any of its affiliates, and are subject to change without notice. BOCOM International Securities Ltd has no obligation to update its opinion or the information in this report.

Investors are advised to make their own independent evaluation of the information contained in this research report, consider their own individual investment objectives, financial situation and particular needs and consult their own professional and financial advisers as to the legal, business, financial, tax and other aspects before participating in any transaction in respect of the securities of company(ies) covered in this report. The securities of such company(ies) may not be eligible for sale in all jurisdictions or to all categories of investors.

This report is not directed to, or intended for distribution to or use by, any person or entity who is a citizen or resident of or located in any locality, state, country or other jurisdiction where such distribution, publication, availability or use would be contrary to any law, regulation, rule or other registration or licensing requirement.

 ${\bf BOCOM\ International\ Securities\ Ltd\ is\ a\ subsidiary\ of\ Bank\ of\ Communications\ Co\ Ltd.}$