Reporting Delays and the Information Content of Off-Market Trades

Alex Frino¹ | Luca Galati^{1,2} | Dionigi Gerace^{2,3} |

¹School of Accounting, Economics and Finance, University of Wollongong, Wollongong, Australia

²Rozetta Institute (formerly CMCRC), Sydney, Australia

³Department of Applied Finance, Macquarie University Business School, Sydney, Australia

Second draft, 15 September 2021

Abstract

This paper examines the impact of reporting delays in off-market trades on informed trading and information efficiency. We examine this issue using a natural experiment in FTSE futures contracts provided by the ICE Exchange which eliminated the ability of market participants to request a reporting delay in smaller sized off market trades in 2018. We find strong evidence of a decrease in the permanent price impact of experimental trades whose reporting could no longer be delayed. In contrast, we find no evidence of a change in the permanent price reaction of a control sample that experienced no change in reporting delays. This evidenced is consistent with the proposition that the elimination of reporting delays squeezes informed traders out of the market. We conclude that while reporting delays increase the time taken to release information to the market by the length of the reporting delay, thereby *prima facie* reducing information efficiency, that such delays encourage informed trading and therefore potentially increase the informativeness of trading and information efficiency.

KEYWORDSS block trades, deferred publication, futures markets, market microstructure, post-trade transparency, price impact.

JEL CLASSIFICATION C58, D82, G13, G14, G18

Correspondence

Luca Galati, University of Wollongong, Northfields Ave, Wollongong, NSW 2522, Australia.

Email: luca.galati@rozettainstitute.com

Funding information

This research is founded by Rozetta Institute (formerly CMCRC), The Rocks, Sydney, NSW Australia.

Reporting Delays and the Information Content of Off-Market Trades

1. INTRODUCTION

This study examines the impact of reporting delays that off market trades have on informed traders and price adjustment to informed trading. A small but rich body of literature has examined the price impact of off market or upstairs trades. These include studies examining off-market trading in stock markets such as the U.S.A. (Keim & Madhavan, 1996; Madhavan & Cheng, 1997), Canada (Smith et. al., 2001) Finland (Booth et al., 2002) and France (Bessembinder & Venkataraman, 2004). These studies provide evidence that off-market trades have a small but permanent effect on stock prices implying that it is executed by informed traders. Another strand of the literature has examined the effect of the delay in reporting of off market trading including Gemmill (1996) and Frino (2021). Gemmill (1996) examines the impact of block trades on the London Stock Exchange subject to delayed reporting and finds that they have a small permanent price impact at the time that they are executed – even though they are yet to be reported. Moreover, he also examines whether there is a change in this price behaviour following a change in rules which allow a delay in reporting off-market trades and is unable to find any evidence of a change in price behaviour at the time that they are executed¹. This implies that the price behaviour around the time that off market trades are executed is not influenced by any reporting delays.

Frino (2021) extends the work of Gemmill (1996) in two ways. Firstly, by examining futures markets and second by examining the impact of trades subject to delayed reporting at the time that they are reported. He finds that there is an additional price impact at the time that the trades are reported, implying that the delay in reporting off-market trades introduces an

suggests that block trades are informed and concludes that "we do not find any simple effect of publication regime" (Gemmill, 1996, p. 1781).

¹ Specifically, in relation to the permanent effect of trades at the time that they are executed, the evidence presented suggests that block trades are informed and concludes that "we do not find any simple effect of publication

informational inefficiency. However, this conclusion is only true if immediate reporting squeezes informed traders out of the upstairs market. If a portion of informed trades are squeezed out of the upstairs market because immediate reporting is required, then the information associated with such trades would not be impounded in prices, suggesting that delayed reporting may actually enhance market efficiency by encouraging informed trading. Hence, while delaying the reporting of these (informed) trades results in a delay in the revelation of information equivalent to the reporting delay, on the other hand it encourages informed trading by allowing them to protect their information. This study therefore contributes to the literature by testing whether the publication regime for off market trades squeezes informed traders out of the market.

While previous research examines the price impact of trades at the time that they are executed with and without delayed reporting (Gemmill, 1996), as well as the impact of delayed trades at the time that they are reported (Frino, 2021), it does not examine the change in the impact of trades when they are reported and when there is a change in the delayed reporting regime. As such, this paper fills the gap in the literature and extends both Gemmill (1996) and Frino (2021) as it enables us to examine whether informed traders are squeezed out of the upstairs market as a consequence of the inability to delay reporting of trades.

The Intercontinental Exchange (ICE) changed its rules relating to the publication of block trades in 2018 (ICE circular number 18/026). For FTSE 100 index futures – one of the most actively traded equity futures contracts on the ICE Exchange – any block trade (which needed to be greater than 500 lots) could be reported with a delay of up to one hour. However, on 19 February 2018 the threshold for delayed reporting of block trades was increased to 3,328 lots. This meant that trades whose size was between 500 and 3,328 lots, which previously could be reported with a delay of up to one hour, subsequently needed to be reported immediately. This rule change provides a natural experiment which allows us to examine the effect of

delayed reporting of off market trades on informed trading. Importantly, we are able to examine whether there is a change in the information content of trades after the introduction of delayed reporting.

We hypothesize that delayed reporting of off-market trades allows traders with private information time to exploit their information, and hence that they are more likely to use off-market trades. However, in the presence of immediate reporting of off-market trades, the ability of an informed trader to exploit their information declines. Therefore, they are less likely to use off-market trades and seek other (more costly) ways of concealing their information, or otherwise leave the market. This implies that block trades are more likely to be informed in a regime with delayed reporting and less likely to be informed when there is an immediate reporting regime of large trades. We test this proposition using the approach in the previous literature cited earlier by examining whether the permanent impact of off-market trades declines when they move to a more transparent regime.

The remainder of this paper is structured as follows. Section 2 and 3 review the description of the data and method used, and empirical findings, respectively. A final part concludes and appendix provides institutional details and descriptive graphics.

2. DATA AND METHOD

2.1. Data and manipulation process

Supplied by Refinitiv (formerly Thomson Reuters), a London Stock Exchange Group (LSEG) business, and sourced from the Thomson Reuters Tick History (TRTH) database, our analysis uses intraday trade and quote (TAQ) transactions data for the FTSE 100 index futures contract traded on the Intercontinental Exchange (ICE). The sample spans a 1-year period extending from August 21, 2017, to August 17, 2018, and covering a symmetrical pre- and post-period of nearly six months around the change in the Block Trade Facility amended by ICE on

February 19, 2018. The unique microstructure dataset consists of trades prices and volumes, bid and ask prices and sizes of the quotes that triggered the trade, the date and time stamp to the nearest thousandth of a second, and the RIC (that stands for Reuters Identification Code) number of the instrument². From the TRTH database we also extracted the transactions information of block trades, which presents the same date-time stamp recording the block trade execution and fields containing the RIC, and both the volumes and prices of the actual block trades. This dataset allows us to distinguish between block trades and strategy³ block trades through the exchange FID provided by Refinitiv indicating the off-book trade type. We finally merged the two datasets by RIC and date-time to the nearest hundred of a second.

Contrary to many studies in the empirical microstructure literature, our data does identify the direction of the transactions that determines which side of the market initiated a trade. While on-market transactions have information regarding the buy/sell side, block trades have no such information, as they are executed away from the order book and report this information solely to the exchange⁴. Because we eliminate trades and quotes tick transactions that occur out of the exchange trading hours for the FTSE 100 index futures contract (from 1 am to 9 pm London time), each off-market block trade in the sample can, therefore, be

² It is noticed as few transactions could omit part of the data required in the tick observation, but this did not sabotage the analysis and had no impact on its relative findings.

³ A "strategy" happens when a Block Trade involves more than one contract month of the same or different IFEU futures contracts. It also has different threshold for deferred publication requests. Members of ICE are, subject to F.7.1 trading rule, permitted to enter into Block Trades which involve the trading of two or more different contracts or Block Trades that involve the trading of two or more different contract months and/or strike prices of the same contract. We repeated the analysis, for robustness, including those type of trades and get the same results.

⁴ which records them in a separate database not shared with third parties.

classified⁵ as: (i) up-tick (trades executed at a premium price); (ii) down-tick (trades executed at a discount price); (iii) or zero-tick (trades executed at the same price), using the so-called "tick" rule (see Kraus & Stoll, 1972; Holthausen et al., 1987-1990; Lee & Ready, 1991). Hence, this study compares the block trade prices with the price of the on-market trade (not classified as block) in the limit order book being executed 1 hour before the reporting time recorded for the block trade. If the price of the off-market block trade is higher (lower) than the price of the on-market trade, then we categorise the side of the block transaction as premium (discount), while we classify block trades as zero-tick if those prices are equals⁶. This approach is similar to the Lee & Ready (1991) algorithm, which is consistently used in a large number of previous studies examining the price impact of block trades in upstairs markets (e.g., Gemmill, 1996; Keim & Madhavan, 1996; Madhavan & Chen, 1997; Smith et al., 2001; Booth et al., 2002; Bessembinder & Venkataraman, 2004; Frino, 2021). In addition, we delete any quotes where the bid price is higher than the ask price, or the bid or ask are lower than zero. As a last step of our cleaning procedure, for higher accuracy, we rely on the autoregressive conditional duration of Engle & Russell (1989), following Brownlees & Gallo (2006), and eliminate all outlier observations (i.e., those that have an absolute difference between quote prices and the mean quote price exceeding three times, from the mean, the standard deviation of the quotes distribution). This enables us to avoid any biases from abnormal peaks or misleading observations erroneously recorded in our high-frequency dataset, eventually.

⁵ This is important to know given that, according to the literature, buyer-initiated trades are more likely to be information motivated by "good news" (positive price impact), while seller-initiated trades are more likely to be information motivated by "bad news" (negative price effect) as per equities markets studies in market microstructure. In distinguishing between discounted and premium off-market trades we also avoid biases in the cross-section regression findings since these markups and discounts do not convey the same information.

⁶ We exclude (9) zero-ticks from the analysis since those trades are less economically significant.

2.2. Sample description

The threshold that defines a trade as a block on ICE is 500 lots. All block trades of our sample are entirely traded off-market. However, in February 2018 there was a change in the Post Trade Large in Scale (LIS) threshold, which is the minimum size that determines whether traders can request to defer the publication of a block trade on ICE. We exploit a natural experiment that enables us to distinguish between block trades that are executed upstairs and simultaneously reported to the central market, and block trades that are instead published to the market one hour after the counterparties agreed upon the transaction. While before the 19th of February 2018 a deferred publication for a block trade could be requested if its size was greater than 500 lots (and so every block trade), today the minimum volume was increased to 3,328 lots. The delay duration of one hour, however, remained the same.

By using this change in the Block Trade Facility (BTF), we divide the sample period into two subperiods of nearly six months each⁷ around the change in the minimum delaying threshold, to look for any price impact differences between samples based on similar size ranges. If a trade size is allowed to be reported with a delay and then falls into a range in which a delay is not permitted, we should see a different price impact according to our assumptions. More specifically, a delayed block trade should have a greater impact on the market and thus being more likely to be information motivated. Thus, this study defines the control samples as this comprising all the block trades that remain, in both periods into the delayed reporting regime, namely those with a size higher than 3328 lots. We finally define the experimental sample as the set of trades with a volume within 500 and 3328 lots, which are the trades that fell into the immediate reporting regime after the 19th of February 2018 and into the delayed reporting regime before the change in the BTF.

⁷ This is done to reduce any biases arising from different broad seasonal patterns in microstructure.

The number of off-market block trades executed on ICE during our sample period is 12,912. Since the expiration days of block trades are likely to be rollover transactions (Frino & McKenzie, 2002) – traders switching from the deferred to the near contract – and hence do not contain information, we exclude from the sample the 10 trading days preceding the delivery of the contract⁸. From 6,321 observations, additionally, we also eliminate all the trades classified as strategy⁹ in order to avoid any other transactions lacking information that could bias our findings, leaving a sample of 3,466 off-market block trades.

2.3. Price impact of off-market trades

We first use a measure to incorporate all the divided orders, in terms of size, indicating transactions happening in the same day at the same time (to the nearest hundred of a second) and price. This is known as VWAP, the volume weighted average price (see Foucault, Pagano & Roell, 2013):

$$VWAP_{d,t} = \frac{\sum Price_{d,t}^{i} * Volume_{d,t}^{i}}{\sum Volume_{d,t}^{i}}$$
(1)

where $Price_{d,t}^i$ and $Volume_{d,t}^i$ are the price and size of the i^{th} trade at time t of day d. For each trade category and lot size, we then calculate price impact as the permanent and total effect around the execution and reporting time of block trades for the two subsamples periods. The

⁸ This is consistent with Frino & McKenzie (2002) and Frino & Oetomo (2005) that find smaller price effects, lower spreads, and increased activities in the period preceding the contract delivery. Frino, Kruk & Lepone (2007) also proxies per those rollover strategies by excluding trades occurring within 10 days of contract maturity. However, we run a robustness test by also including those transactions in the analysis and get similar results as those shown in the results section. These findings are available from the authors on request.

⁹ We run a robustness test also in this case to include those transactions in the analysis and get the same results as those shown in the results section. These findings are available from the authors on request.

permanent and total price effects are estimated around trade reporting time, consistently with Holthausen et al. (1990), Chan & Lakonishok (1993), Gemmill (1996), and Frino, Jarnecic & Lepone (2007), as:

$$Permanent \ Effect = \frac{(Price_{+30min} - Price_{-30min})}{Price_{-30min}}$$
 (2)

$$Total \ Effect = \frac{\left(OffbookPrice_{0} - Price_{-1hour}\right)}{Price_{-1hour}}$$
(3)

where $Price_{+30min}$ is the trade price 30 minutes after the off-market trade; $Price_{-1hour}$ is the trade price 1 hour before the off-market trade; and OffbookPrice₀ is the off-market trade¹⁰ price taken as time 0. The same price effects are computed around the trade execution time by assuming that block trades with a size larger the minimum LIS threshold and in a delayed publication regime actually occurred one hour before the observation of our dataset and taking this as time 0. We finally compute, together with the mean inference, a t-test for each premium/discount block transaction on the null hypothesis of whether the mean return was equal to 0.

3. EMPIRICAL FINDINGS

3.1. **Descriptive statistics**

For each of the size categories of our samples (both control and experimental) and the trade directions mentioned above, we calculate descriptive statistics for the number of observations and mean size of off-market block trades in terms of volume.

[INSERT TABLE 1 ABOUT HERE]

¹⁰ If two block or off-market trades are found within our 1.5 hours range, we exclude from the calculation of the price effects the previous off-market trade and carry the analysis around the last one containing more information (which also carries the information of the previous trades).

Table 1 illustrates the different samples in terms of trade count and distinguishes between block trades executed before (panel A) and after (panel B) 19 February 2018, which is when the change in the LIS threshold for deferred publication requests was amended by ICE. The overall sample consists of 1,763 premium off-market trades, of which 974 being executed in before the change in the policy of ICE and 789 after, and 1,703 discount trades, of which 936 being executed in before and 767 after the change in the BTF. Table 1 also shows that the mean of off-market block trades executed before and after the minimum threshold change are, respectively, 1,041 and 1,200 for premium transactions and 1,250 and 1,129 for discount. This suggests that the two samples are roughly balances. The same inference is supported by the distribution profiles of standard deviations. Although the control samples (lot size higher than 3328) are significantly different than the experimental samples (lot size between 500 and 3328), it still offers same sort of control, nevertheless.

[INSERT TABLE 2 ABOUT HERE]

Table 2 documents the description of premium and discount transactions. We measure the total impact as the return, in relative terms, from 1 hour before the off-market block trade is reported (thus the time we assume it is executed) to the time in which is actually reported. The reporting of premium and discount block trades at any level shows a significant total price reaction. Total effect for premium averages between 1 and 4 basis point (for control and treatment sample respectively), while for discount between -3 and -6 basis points. Magnitude of off-market block trades in our sample is therefore slightly smaller previous research examining futures markets (Frino, 2021), and other studies examining equity markets (Keim & Madhavan, 1996; Madhavan & Cheng, 1997). However, all the t-test carried out are statistically significant at the 1% level, implying the existence of a market impact between the time off-market block trades are executed and the time they are later reported to the market.

3.2. Price impact around execution times of off-market trades

Table 3 documents the permanent price impact around off-market block trades at execution time. Trades are executed in FTSE100 index futures on the ICE between February 2017 and February 2019 during normal daytime trading session (from 1:00 a.m. to 9:00 p.m.). In this analysis, for trades which occur before the change in the block trade facility that were greater than 500 lots and trades larger than 3328 lots occurring after the 19 February, we assume that block trades were actually executed 1 hour before the reporting time indicated in our dataset. By comparing the off-market trade prices, at the time they are reported, to the prices of the onmarket trades at the time off-market trades are executed, we estimate the premium and discount transactions. The event study is then carried out on those block trades following Gemmill's (1996) methodology. Mean excess returns are, therefore, computed in a 10-minute window by subtracting to the normal return from -5 to +5 a benchmark return measured over trades -19 to -10 (see Gemmill, 1996).

[INSERT TABLE 3 ABOUT HERE]

As can be seen in table 3, the execution of block trades at any level implies a significant price reaction. Those findings are consistent with prior research as both delayed and not delayed samples behave like Gemmill (1996), although the magnitude reported in table 2 of Gemmill (1996) is slightly greater. In other words, regardless of the reporting time of block trades, there is evidence of a statistically significant positive premium price adjustment and negative and statistically significant price reaction at the time that discount block trades are executed. This price behaviour is consistent with leakage of information associated with block trades likely as the block is shopped, or as broker-dealers who have facilitated the block trades unwind their positions. Figure 1 below reports the exact same results of the Gemmill's (1996) event study around execution times of block trades under different publication regimes. Hence,

those findings, *prima facie*, imply that reporting delays have no relevance for competition across market participants since exploiting any information advantages is prevented.

[INSERT FIGURE 1 ABOUT HERE]

3.3. Price impact around reporting times of off-market trades

Table 4 documents the permanent price impact around off-market block trades at reporting time. Permanent impact is computed as the return from 30 minutes before the off-market block trade is reported to 30 minutes after. Trades are executed in FTSE100 index futures on the ICE between August 2017 and August 2018 during normal daytime trading session (from 1:00 a.m. to 9:00 p.m.). Contrary to Gemmill (1996) who based his analysis on data indicating execution times of off-market block trades, we possess the opposite data showing reporting times of those trades and overcame Gemmill's (1996) limitation by measuring the additional market impact when publication of block trades actually occurs. By computing the permanent price effect at the reporting time of off-market trade, we are able to determine whether those trades convey incremental information content to the market when they are made publicly available for all traders. The experimental sample in table 4 (trades between 500-3328 lots) shows, in the period in which block trades were allowed to be reported with a delay (panel A), a statistically significant permanent price effect of 0.05% and -0.05% respectively for premium and discount transactions. Conversely, there is no such evidence for off-market trades executed in the period after the change in the policy (panel B), where block trades were not allowed to be reported with a delay. The permanent price impact drastically decreases when off-market trades are forced to be reported immediately after being executed.

[INSERT TABLE 4 ABOUT HERE]

Panel C of table 4, indeed, exhibits a statistically significant decrease for the permanent impact at the premium and a statistically significant increase for the permanent impact at the

discount. However, this is true only for the experimental sample though. There is no significant change in the information component of off-market block trades being always under a delayed publication regime (see control samples). The t-tests of panel C are carried out on the difference between the two permanent impact respectively before and after the change in the block trade policy, showing that the mean return in panel A is significantly greater than the mean return in panel B, both for premium and discount transactions of the treatment samples. This implies that when the ICE allowed traders to report block trades with a delay, those were majorly transacted by informed traders, and the reverse is true when ICE made a change in its rules by forcing the same trades to immediately publish their trades. As documented in previous research cited above, this effect indicates that block trades carry information content to the market when delayed and cause an information leakage before the price moves to the block trade through the unwinding process of informed traders' positions. These findings, hence, are consistent with the hypothesis that delayed reporting of off-market trades allows traders with private information time to exploit the latter, and hence that they are more likely to use offmarket trades. This, in turn, implies that informed traders are less likely to use off-market trades and, therefore, seek other (more costly) ways of concealing their information, or otherwise leave the market in the presence of immediate reporting.

[INSERT TABLE 5 ABOUT HERE]

In table 5 we carry out the same price impact analysis by computing the permanent effect from 1 hour and 30 minutes before the off-market trade is reported to 30 minutes after. This enables us to measure the market impact of both execution and reporting taken together. As for table 4, there is an even greater, and significant, permanent price effect for both premium and discount transactions when block trades are allowed to be reported with a delay. This is not true when the latter are forced to be instantaneously published, as there is a statistically significant decrease in the price impact of the treatment sample, being even smaller than the

one shown in table 4 that does not incorporate the execution effect with the reporting. The control samples in both tables, on the other hand, demonstrate that, as expected, there is no change in the information effects when trades are always under the same post-trade transparency regime (i.e., deferred publication of off-market block trades). Therefore, regardless of the publication time requirements, trades greater than 3328 lots (reported with 1 hour of delay in both periods before and after the change in the block trade policy), have always a statistically significant permanent price impact.

This inference provides robustness to the findings of the experimental samples and, more importantly, to our assumption of informed traders leaving the market once forced to report their information immediately. Stated differently, informed traders are squeezed out of the upstairs market as a consequence of the inability to delay the reporting of their trades. In this environment of free choice set by the change in LIS, thus, informed traders will profit by selecting larger trade size. Once the trade has to be reported immediately, the whole market will know about the trade and any information advantage is prevented. In contrast with Gemmill's (1996) argument, we find that deferred publications do make a difference for information efficiency and price level, implying that the immediate publication regime for offmarket block trades squeezes informed traders out of the market while deferred reporting regime is more likely to encourage informed trading. We thus extend the work of Gemmill (1996) and Frino (2021) by documenting the impact of the natural experiment we exploit in this study around the change in the post-trade LIS threshold for deferred publication of block trades in U.K. futures markets.

4. CONCLUSION

By examining price behaviour around a sample of off-market block trades of FTSE 100 index futures, this paper aims to understand the information role played by deferred publication of

off-market block trades into market efficiency. Using a powerful natural experiment, our results contribute to the existing literature by documenting that, if upstairs traders are squeezed out of the market because immediate reporting is required, then the information associated with such trades would not be impounded in prices. Consequently, deferring the revelation of information equivalent to the reporting delay suggests that delayed reporting reduces market efficiency. On the other hand, however, it fosters informed trading by allowing upstairs traders to protect their information.

Our findings provide practical insights for both regulators, suggesting them how to implement a more transparent design for their exchanges, and market participants, who are affected by the ability of strategic informed traders to observe and anticipate price information in the block trading process. The strength of our research also relies in the examination of a significant policy change, which has been under researched in the last decades (see Frino, 2021; and Dang, De Blasis & Mollica, 2021).

To conclude, this study opens further areas for future research. Co-locations could be further assessed in terms of both permanent and total price impact, and test how long the temporary impact is observed for different trade sizes. It may be useful to also test any contagion effects that may be caused by overseas markets which trade on the FTSE100 index futures. We ultimately suggest examining the consistency of those results around major macroeconomic information disclosures which are relevant for index futures trading platforms.

ACKNOWLEDGEMENTS

The authors, for provision of data, would like to thank Refinitiv Limited, a London Stock Exchange Group (LSEG) business, London, United Kingdom. The authors also gratefully acknowledge the helpful comments of Marco Pagano, Thierry Foucault, Albert Menkveld, Terry Walter, and William Procasky, as well as participants at the Summer School in Market Microstructure organised by Stockholm University and the Derivative Markets Conference 2021 organised by Auckland Centre for Financial Research. Any errors or omissions are responsibility of the authors alone.

DATA AVAILABILITY STATEMENT

Research Data is not shared. The data that support the findings of this study are available from Refinitiv, an LSEG business, and Rozetta Institute (formerly CMCRC). Restrictions apply to the availability of these data, which were used under license for this study. Data are available from the authors with the permission of Refinitiv and Rozetta Institute.

REFERENCES

- Bessembinder, H., & Venkataraman, K. (2004). Does an electronic stock exchange need an upstairs market? *Journal of Financial Economics*, 73(1), 3–36. https://doi.org/10.1016/j.jfineco.2003.05.005
- Booth, G. G., Lin, J.-C., Martikainen, T., & Tse, Y. (2002). Trading and pricing in upstairs and downstairs stock markets. *The Review of Financial Studies*, 15(4), 1111–1135. https://doi.org/10.1093/rfs/15.4.1111
- Brownlees, C. T., & Gallo, G. M. (2006). Financial econometric analysis at ultra-high frequency: Data handling concerns. *Computational Statistics & Data Analysis*, 51(4), 2232–2245. https://doi.org/10.1016/j.csda.2006.09.030
- Dang, V., De Blasis, R., & Mollica, V. (2021). Discretion over regulation: The effectiveness of a post-trade transparency regime. *Available at SSRN*. https://doi.org/10.2139/ssrn.3624774
- Engle, R., F., & Russell, J., R. (1998). Autoregressive conditional duration: A new model for irregularly spaced transaction data. *Econometrica*, 66(5), 1127–1162. https://doi.org/10.2307/2999632
- Foucault, T., Pagano, M., & Roell, A. (2013). *Market liquidity: Theory, evidence, and policy*. Oxford University Press. https://doi.org/10.1093/acprof:oso/9780199936243.001.0001
- Frino, A. (2021). Off-market block trades: New evidence on transparency and information efficiency. *The Journal of Futures Markets*, 41(4), 478–492. https://doi.org/10.1002/fut.22180
- Frino, A., Kruk, J., & Lepone, A. (2007). Transactions in futures markets: Informed or uninformed? *The Journal of Futures Markets*, 27(12), 1159–1174. https://doi.org/10.1002/fut.20290
- Frino, A., & McKenzie, M. D. (2002). The pricing of stock index futures spreads at contract expiration. *The Journal of Futures Markets*, 22(5), 451–469. https://doi.org/10.1002/fut.10013
- Gemmill, G. (1996). Transparency and liquidity: A study of block trades on the London Stock Exchange under different publication rules. *The Journal of Finance*, *51*(5), 1765–1790.
- Holthausen, R. W., Leftwich, R. W., & Mayers, D. (1987). The effect of large block transactions on security prices: A cross-sectional analysis. *Journal of Financial Economics*, 19(2), 237–267. https://doi.org/10.1016/0304-405X(87)90004-3
- Holthausen, R. W., Leftwich, R. W., & Mayers, D. (1990). Large-block transactions, the speed of response, and temporary and permanent stock-price effects. *Journal of Financial Economics*, 26(1), 71–95. https://doi.org/10.1016/0304-405X(90)90013-P
- Keim, D. B., & Madhavan, A. (1996). The upstairs market for large-block transactions: Analysis and measurement of price effects. *The Review of Financial Studies*, 9(1), 1–36. https://doi.org/10.1093/rfs/9.1.1
- Kraus, A., & Stoll, H. R. (1972). Price impact of block trading on the New York Stock Exchange. *The Journal of Finance*, *27*(3), 569–588. https://doi.org/10.1111/j.1540-6261.1972.tb00985.x
- Lee, C. M. C., & Ready, M. J. (1991). Inferring trade direction from intraday data. *The Journal of Finance*, 46(2), 733–746. https://doi.org/10.2307/2328845

Smith, B. F., Turnbull, A. S., & White, R. W. (2001). Upstairs market for principal and agency trades: Analysis of adverse information and price effects. *The Journal of Finance*, *56*(5), 1723–1746. https://doi.org/10.1111/0022-1082.00387

TABLE 1 Descriptive statistics of volume for off-market trades

| | | Premium | | Discount | | | |
|---------------|---------------|--------------|-----------|------------|-------|-------|--|
| Lot size | 500 - 3328 | >3328 | All | 500 - 3328 | >3328 | All | |
| Panel A: Bef | ore Change in | | | | | | |
| Median | 1,000 | 4,637 | 1,041 | 1,150 | 4,434 | 1,250 | |
| Mean | 1,259 | 5,227 | 1,568 | 1,334 | 5,215 | 1,657 | |
| SD | 713.709 | 1,722.836 | 1,353.754 | 698 | 2,089 | 1,400 | |
| n | 898 | 76 | 974 | 858 | 78 | 936 | |
| Panel B: Afte | er Change in | Post-Trade L | | | | | |
| Median | 1,001 | 4,427 | 1,200 | 1,023 | 4,621 | 1,129 | |
| Mean | 1,278 | 4,840 | 1,612 | 1,305 | 5,297 | 1,638 | |
| SD | 707.172 | 1,703.898 | 1,342.240 | 741 | 2,101 | 1,444 | |
| n | 715 | 74 | 789 | 703 | 64 | 767 | |

Note: This table describes the distribution of volumes of premium and discount off-market trades executed in FTSE100 futures on the ICE during normal daytime trading hours between August 2017 and August 2018. Premium and discount off-market trades have been estimated by comparing the off-market trade price to the price of the on-market (on the orderbook) trades at the execution time of the off-market block trades. Volume is the number of contracts executed in the trade.

TABLE 2 Statistics of premium and discount off-market trades

| | | Premium | | Discount | | | | | |
|--|--------|----------|-------|----------|----------|-------|--|--|--|
| Sample (lots size) | Mean | T-test | N | Mean | T-test | N | | | |
| Panel A: Before change in post-trade LIS threshold | | | | | | | | | |
| Experimental (500-3328) | 0.0245 | 5.64*** | 902 | -0.064 | -9.82*** | 865 | | | |
| Control (>3328) | 0.0102 | 1.13 | 76 | -0.043 | -3.50*** | 79 | | | |
| Panel B: After change in post-trade LIS threshold | | | | | | | | | |
| Experimental (500-3328) | 0.0406 | 6.57*** | 715 | -0.037 | -5.33*** | 705 | | | |
| Control (>3328) | 0.0366 | 2.39** | 74 | -0.053 | -3.43** | 64 | | | |
| Panel C: Differences before and after change in post-trade LIS threshold | | | | | | | | | |
| Experimental (500-3328) | 0.02 | 30.50*** | 1,617 | 0.03 | 39.43*** | 1,570 | | | |
| Control (>3328) | 0.03 | 6.45*** | 150 | -0.01 | -2.14** | 143 | | | |

Note: This table reports statistics for returns around a sample of premium and discount off-market trades executed in FTSE100 futures on the ICE between August 2017 and August 2018 during normal daytime trading session (from 1:00 a.m. to 9:00 p.m.). Premium and discount off-market trades have been estimated by comparing the off-market trade price, at the reporting time, to the price of the on-market (on the orderbook) trades at the time the off-market trade is executed. Reported in the table are the t test on the mean return computed from 60 minutes before the off-market trade is reported, with the distinction of samples of trades executed before and after the amended new policy for delayed reporting of block trades. Returns for the

permanent price effect are computed as $Total\ Effect = \frac{(OffbookPrice_0 - Price_1 hour)}{Price_0}$. All returns are in percent.

^{*}Significant at 0.10.

^{**}Significant at 0.05.

^{***}Significant at 0.01.

TABLE 3 Event study around the time that off-market trades are executed

| | Premium | | | | Discount | | | | | |
|------|--|-----------|---------|--------------|----------|--------|--------|-------|-----------|-------|
| | Median | Mean | SD | T-test | n | Median | Mean | SD | T-test | n |
| Pane | Panel A: Before Change in Post-Trade LIS Threshold | | | | | | | | | |
| -5 | 0.001 | 0.047 | 0.001 | 16.90*** | 2,310 | 0.006 | 0.002 | 0.003 | 1.04 | 3,054 |
| -4 | 0.001 | 0.049 | 0.002 | 14.77*** | 2,310 | 0.007 | 0.011 | 0.002 | 2.32** | 3,054 |
| -3 | 0.002 | 0.048 | 0.001 | 15.72*** | 2,310 | 0.007 | 0.005 | 0.003 | 0.84 | 3,054 |
| -2 | 0.001 | 0.022 | 0.001 | 16.87*** | 2,310 | 0.006 | -0.002 | 0.003 | -0.48 | 3,054 |
| -1 | 0.003 | 0.050 | 0.002 | 15.07*** | 2,307 | 0.007 | 0.026 | 0.003 | 5.59*** | 3,054 |
| 0 | 0.087 | 0.141 | 0.002 | 36.64*** | 2,307 | -0.086 | -0.144 | 0.003 | -24.54*** | 3,054 |
| 1 | -0.060 | -0.048 | 0.002 | -13.79*** | 2,307 | 0.102 | 0.153 | 0.003 | 24.17*** | 3,054 |
| 2 | 0.002 | 0.043 | 0.001 | 13.00*** | 2,307 | 0.004 | 0.010 | 0.003 | 2.44** | 3,053 |
| 3 | 0.001 | 0.047 | 0.001 | 14.52*** | 2,307 | 0.007 | 0.014 | 0.002 | 1.31 | 3,053 |
| 4 | 0.002 | 0.047 | 0.001 | 14.26*** | 2,306 | 0.007 | 0.018 | 0.002 | 5.09*** | 3,053 |
| 5 | 0.001 | 0.043 | 0.001 | 15.44*** | 2,306 | 0.006 | 0.016 | 0.002 | 4.71*** | 3,053 |
| Pane | B: After C | Change in | Post-Tr | ade LIS Thre | shold | | | | | |
| -5 | 0.000 | -0.003 | 0.003 | 0.42 | 1,528 | 0.000 | -0.004 | 0.001 | -1.97** | 1,414 |
| -4 | 0.000 | 0.015 | 0.004 | 1.66* | 1,523 | 0.000 | 0.002 | 0.001 | 0.95 | 1,412 |
| -3 | 0.000 | 0.004 | 0.002 | 0.21 | 1,523 | 0.000 | -0.009 | 0.002 | -1.61 | 1,413 |
| -2 | 0.000 | 0.010 | 0.003 | 1.83* | 1,523 | -0.003 | -0.007 | 0.001 | -3.91*** | 1,413 |
| -1 | 0.000 | -0.001 | 0.003 | -0.74 | 1,517 | 0.000 | -0.002 | 0.001 | -0.33 | 1,414 |
| 0 | 0.079 | 0.170 | 0.003 | 12.92*** | 1,517 | -0.119 | -0.146 | 0.002 | -29.01*** | 1,413 |
| 1 | -0.078 | -0.103 | 0.003 | -13.80*** | 1,517 | 0.085 | 0.138 | 0.002 | 31.20*** | 1,414 |
| 2 | 0.000 | 0.000 | 0.002 | 0.14 | 1,517 | 0.000 | -0.010 | 0.001 | -2.73*** | 1,414 |
| 3 | 0.000 | 0.002 | 0.002 | 0.04 | 1,517 | 0.000 | -0.001 | 0.001 | -1.54 | 1,414 |
| 4 | 0.000 | 0.001 | 0.001 | 1.07 | 1,517 | 0.000 | 0.003 | 0.001 | 2.41** | 1,412 |
| 5 | 0.000 | 0.001 | 0.002 | 1.65* | 1,517 | 0.000 | -0.006 | 0.001 | -2.28** | 1,414 |

Note: This table reports statistics for returns around a sample of premium and discount off-market trades executed in FTSE100 futures on the ICE between August 2017 and august 2018 during normal daytime trading session (from 1:00 a.m. to 9:00 p.m.). Premium and discount off-market trades have been estimated by comparing the off-market trade price, at the reporting time, to the price of the on-market (on the orderbook) trades at the time the off-market trade is executed. Reported in the table are the t test on the mean excess return computed in a 10-minute window by subtracting to the normal return from -5 to +5 a benchmark return measured over trades -19 to -10 (see Gemmill, 1996). Distinction is given for samples of trades executed before and after the amended new policy for delayed reporting of block trades. All returns are in percent.

^{*}Significant at 0.10.

^{**}Significant at 0.05.

^{***}Significant at 0.01.

TABLE 4 Permanent price impact around the time that off-market trades are reported

| | Permanent Effect | | | | | | | |
|--|------------------|-----------|-------|----------|----------|-------|--|--|
| | | Premium | | Discount | | | | |
| Sample (lots size) | Mean | T-test | N | Mean | T-test | N | | |
| Panel A: Before change in post-trade LIS threshold | | | | | | | | |
| Experimental (500-3328) | 0.0532 | 13.55*** | 903 | -0.047 | -9.20*** | 865 | | |
| Control (>3328) | 0.066 | 6.43*** | 76 | -0.094 | -4.77*** | 79 | | |
| Panel B: After change in post-trade LIS threshold | | | | | | | | |
| Experimental (500-3328) | 0.0014 | 0.20 | 698 | -0.024 | -3.28*** | 693 | | |
| Control (>3328) | 0.0508 | 2.95*** | 74 | -0.091 | -4.92*** | 64 | | |
| Panel C: Differences before and after change in post-trade LIS threshold | | | | | | | | |
| Experimental (500-3328) | -0.0518 | -92.96*** | 1,601 | 0.023 | 36.22*** | 1,558 | | |
| Control (>3328) | -0.0152 | -3.29*** | 150 | 0.003 | 0.46 | 143 | | |

Note: This table reports statistics for returns around a sample of premium and discount off-market trades reported in FTSE100 futures on the ICE between February 2017 and February 2019 during normal daytime trading session (from 1:00 a.m. to 9:00 p.m.). Premium and discount off-market trades have been estimated by comparing the off-market trade price, at the reporting time, to the price of the on-market (on the orderbook) trades at the time the off-market trade is executed. Reported in the table are the t test on the mean return computed from 30 minutes before the off-market trade is reported to 30 minutes after the off-market trade is reported, with the distinction of samples of trades executed before and after the amended new policy for delayed reporting of block trades. Returns for the permanent price effect are computed as $Permanent\ Effect = \frac{(Price + 30min) - Price - 30min)}{Price - 30min}$. All returns are in percent.

TABLE 5 Permanent price impact around the time that off-market trades are reported and executed

| | Permanent Effect | | | | | | | | |
|--|--|-------------|-------|----------|-----------|-------|--|--|--|
| | | Premium | | Discount | | | | | |
| Sample (lots size) | Mean | T-test | N | Mean | T-test | N | | | |
| Panel A: Before change in p | Panel A: Before change in post-trade LIS threshold | | | | | | | | |
| Experimental (500-3328) | 0.0747 | 13.40*** | 902 | -0.087 | -12.73*** | 864 | | | |
| Control (>3328) | 0.107 | 7.86*** | 76 | -0.125 | -4.91*** | 79 | | | |
| Panel B: After change in po | st-trade LI | S threshold | | | | | | | |
| Experimental (500-3328) | 0.002 | 0.20 | 695 | -0.027 | -2.67*** | 693 | | | |
| Control (>3328) | 0.129 | 5.46*** | 74 | -0.125 | -5.28*** | 64 | | | |
| Panel C: Differences before and after change in post-trade LIS threshold | | | | | | | | | |
| Experimental (500-3328) | -0.0727 | -91.38*** | 1,597 | 0.06 | 69.19*** | 1,557 | | | |
| Control (>3328) | 0.022 | 3.50*** | 150 | 0.00 | 0.00 | 143 | | | |

^{*}Significant at 0.10.

^{**}Significant at 0.05.

^{***}Significant at 0.01.

Note: This table reports statistics for returns around a sample of premium and discount off-market trades reported in FTSE100 futures on the ICE between February 2017 and February 2019 during normal daytime trading session (from 1:00 a.m. to 9:00 p.m.). Premium and discount off-market trades have been estimated by comparing the off-market trade price, at the reporting time, to the price of the on-market (on the orderbook) trades at the time the off-market trade is executed. Reported in the table are the t test on the mean return computed from 1 hour and 30 minutes before the off-market trade is reported to 30 minutes after the off-market trade is reported, with the distinction of samples of trades executed before and after the amended new policy for delayed reporting of block trades. Returns for the permanent price effect are computed as $Permanent\ Effect = \frac{(Price+30min-Price-90min)}{Price-90min}$. All returns are in percent.

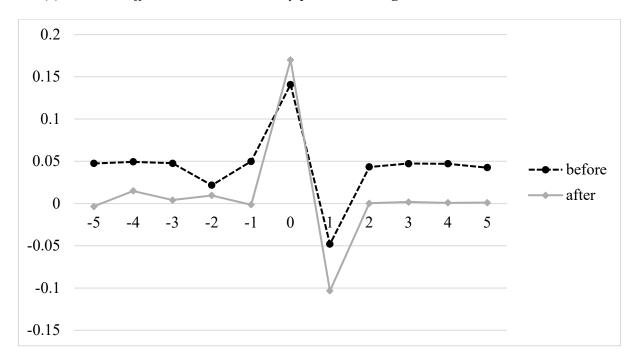
^{*}Significant at 0.10.

^{**}Significant at 0.05.

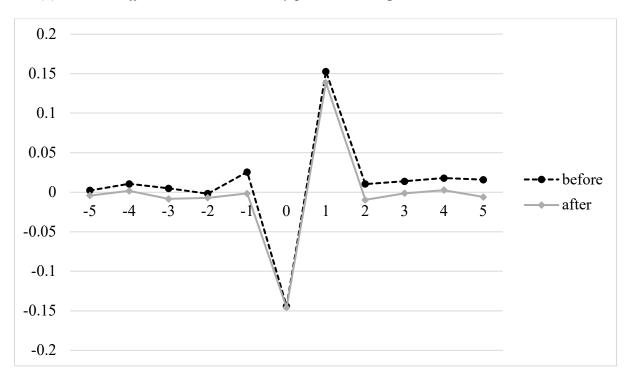
^{***}Significant at 0.01.

FIGURE 1 Mean impact of excess returns around the time off-market trades are executed

(a) Premium off-market block trades by publication regimes



(b) Discount off-market block trades by publication regimes



APPENDIX 1

The Intercontinental Exchange Future Europe (also called IFEU) was established in 1981 as the International Petroleum Exchange (IPE) for regulating trades of future contracts with underlying commodities such as crude and refined oil, natural gas, coal, power and emissions. More recently, IFEU¹¹ has introduced interest rates and equity derivatives following the acquisition of the London International Financial Futures and Options Exchange (LIFFE)¹² and is considered the third largest futures exchanges in the globe¹³. In its open electronic and automated trading platforms, the exchange has the independent ICE Block¹⁴ that allow clearing members to submit solely off-market (away from the central order book) trades. Blocks are pre-negotiated large volume transactions that are submitted with all the information details entered by at least one of the counterparties. For those particular trades, ICE provides some facilities (so-called Block Trade Facility – BTF) to ease the trading of futures contracts contained in its franchise and to minimise the price impact that usually occurs when large orders are transacted in the central markets.

FTSE 100 index future, one of the three most traded future in Europe, is a derivative contract with daily cash settlement, whose underline (FTSE 100 stock index of U.K. most highly capitalised companies) is traded from 8 am to 4:30 pm London time for order book trading, and from 7:30 am to 5:30 pm London time for trade reporting. The listing day for this

¹¹ Registered exchange and regulated by the Financial Conduct Authority (FCA) in U.K. and Commodity Futures Trading Commission (CFTC) for U.S. linked products.

¹² The LIFFE was actually acquired by Euronext in 2002 before the merge activity between Euronext and NYSE in 2007. In 2013 ICE purchased NYSE Euronext including the LIFFE business, although Euronext exited in 2014.

¹³ After the CME (Chicago Mercantile Exchange) Group and the National Stock Exchange of India (NSE).

¹⁴ ICE Block application is designed to easily connect traders to clearing and provides advanced functionality that streamlines the submission of off-exchange trades for clearing.

instrument is the Monday preceding expiration day each month (or the previous day when this is not a trading day), while the expiration day is the 3rd Friday of the delivery month (or the previous day when this is not a trading day), namely following the March, June, September and December quarterly maturity cycle. Once the expiry value is determined, trading finishes at 10:15 am London time, but the daily settlement price is calculated on the closing value of the FTSE 100 index computed each trading day five minutes after the closing auction (4:35 pm London time) on the London Stock Exchange (LSE). Finally, the expiration settlement price is determined on the value of FTSE 100 index at 10:15 am (London time) or as soon as reasonably practicable, following the intraday auction on LSE, plus 30 seconds random intervals and any price monitoring extensions or market order extensions in any of the constituent stocks. Despite the underline contract is traded on LSE, trading of FTSE 100 index futures takes place on ICE during different trading hours: from 1 am to 9 pm London time with a pre-open at 12:45 am, which corresponds to the New York time from 8 pm to 4 pm, with a pre-open at 7:45 pm, and Singapore time from 8 am to 4 am, with a pre-open at 7:45 am.

When it comes to off order book (off-market) trading and trades with large volumes, however, there are some rules that need particular attention. While U.K. futures were traded even before ICE acquired IPE in 2001 and LIFFE in 2013, Block Trade Facilities were first introduced by the end of May 2002, incorporating FTSE 100 index futures only in November 2014 from the LIFFE commodities. According to the new rules of the ICE Futures Europe Block Trades and Asset Allocation released on February 2018, members are enabled to report for clearing high volume trades arranged and executed away from the order book in FTSE 100 index futures designated by the exchange. The period for the submission of a block trade to the exchange commences as soon as verbal agreement on the terms of the block trade is reached between the parties. Where a trade is executed during a trade reporting period (7:30 am – 5:30 pm London time), the trading system will immediately publish a trade report unless deferred

publication is requested by one of those members, and the trade qualifies for a delay. As per the current ICE Futures Europe Block Trades Rules, block trades of FTSE 100 index futures can be reported to the market by the exchange 1 hour after the trade is actually executed. However, for trade to be eligible for deferred publication, the trade size not only has to be classified as block and hence meet the minimum volume threshold of 500 lots¹⁵, but it also must meet the Post Trade Large in Scale (LIS) value, which is 2048 for FTSE 100 index futures¹⁶. All the details of block trades must be then entered into the exchange after agreement on the terms reached between the parties within the reporting time limit requirement, but not after the contract expires. The time of arrangement of the block trade must also be recorded by the arranging members on the order slip. Block trades may take place during trading hours, with the above-mentioned reporting timeline for qualified delays, and overnight (from 9 pm to 1 am London time) with. Off-market block trades of FTSE 100 index futures can occur at prices other than those occurring on the order book of ICE, since there are no price limits applying to them¹⁷.

¹⁵ In order to meet the block trade threshold, brokers are not allowed to aggregate separate orders from different clients.

¹⁶ In 2014 there was a minimum volume threshold of 500 lots even for a non-publication request, while the differed publication was introduced just with the MiFID II in February 2018 with a (higher) Post Trade LIS of 3328.

¹⁷ According to the rule F.7.5, traders on ICE shall ensure that the price of the block trade being quoted represents the fair market value for that trade, but it relates to the block trade and not necessarily the prevailing market price.

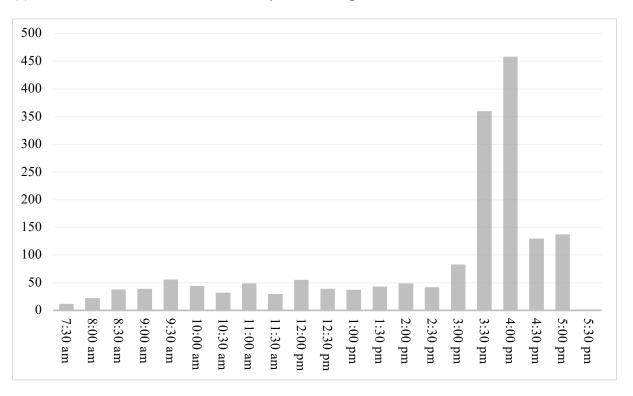
APPENDIX 2

Figure 2 documents the intraday distribution of our full sample showing an intriguing pattern of block trades evenly distributed around the last hours of normal daily trading activities (both trading and reporting times) for the underline FTSE 100 stock index contract. This is interesting since it is completely different from what can be seen in equity markets analyzed by previous research. Figure 3, instead, shows both the weekly and monthly distribution of those block trades executed on ICE in FTSE 100 index futures, with a general trend of being transacted more in the middle of the week and in the second quarter of the year once the busy period of the quarterly maturity cycle is excluded.

[INSERT FIGURE 2 AND FIGURE 3 ABOUT HERE]

FIGURE 2 The intraday distribution of block trades executed in our full sample on ICE in FTSE 100 index futures

(a) For trades which occur in normal daytime trading



(b) For trades which occur in the busiest hour of normal daytime trading

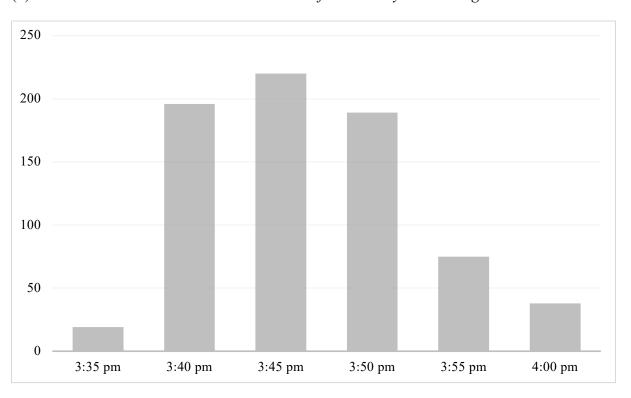
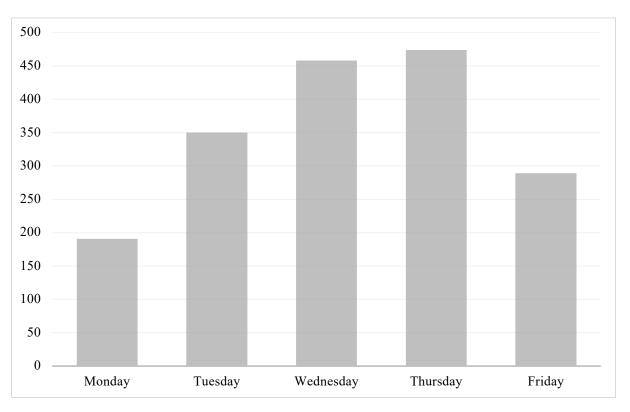


FIGURE 3 The weekly and monthly distribution of block trades executed in our full sample on ICE in FTSE 100 index futures

(a) The day of the week distribution of block trades



(b) The monthly distribution of block trades

